

#### 2019 SEATTLE INVESTMENT MANAGEMENT CONFERENCE

## Current Industry Terms and Observations

Andrew J. Feucht, Counsel, K&L Gates LLP Sonia R. Gioseffi, Partner, K&L Gates LLP Mark T. Heine, Partner, K&L Gates LLP Scott Davies, University of Washington

#### AGENDA

2.913.100

16.273.100

1.051

16.04

- Where is the money going?
- Where is the money coming from?
- Observation of market terms
  - Ways to enhance returns
  - Changing terms and issues to consider
  - Practical realities of being an investor

3 300



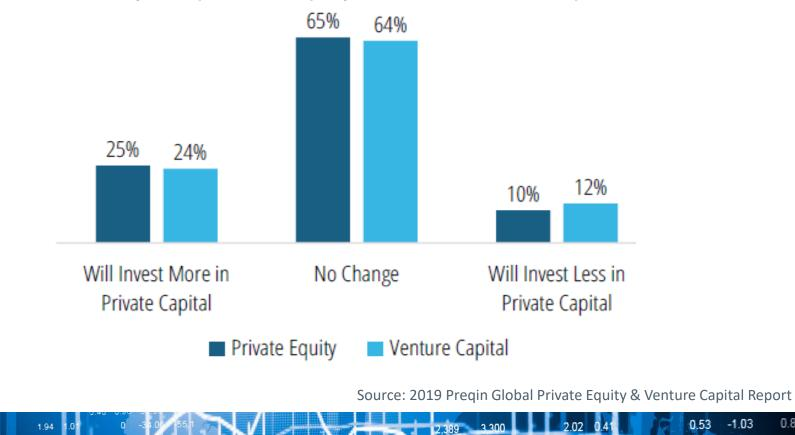
#### WHERE IS THE MONEY GOING?





#### PRIVATE EQUITY AND VENTURE CAPITAL

Investors' plans to alter their level of private investment in response to the current cycle: private equity versus venture capital



2,913,100

16,273,100

1.051

16.04

#### **HEDGE FUNDS**

2,913,100

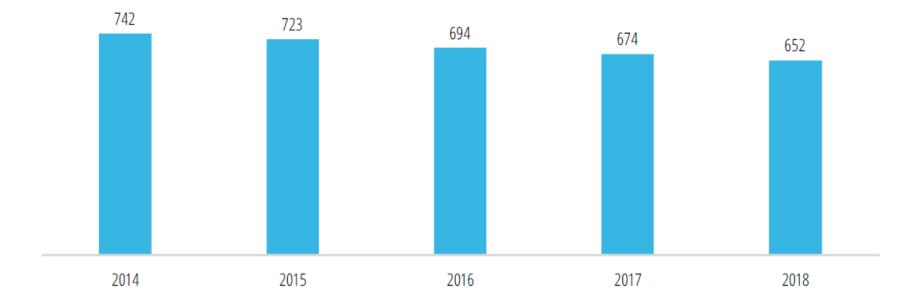
16,273,100

3.54L

1.94

16.04

Number of Active Fund of Hedge Funds Managers, 2014 - 2018



Source: 2019 Preqin Global Hedge Fund Report

3 300

2,389

-1.03

0.53



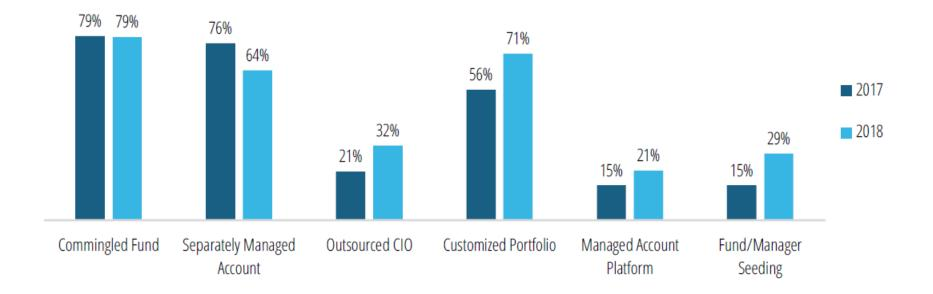
#### **HEDGE FUNDS – PORTFOLIO TYPE**

2,913,100

16,273,100

3.540

16.04



Source: 2019 Preqin Global Hedge Fund Report

3 300

2 0 2

2,389

0.53

-1.03



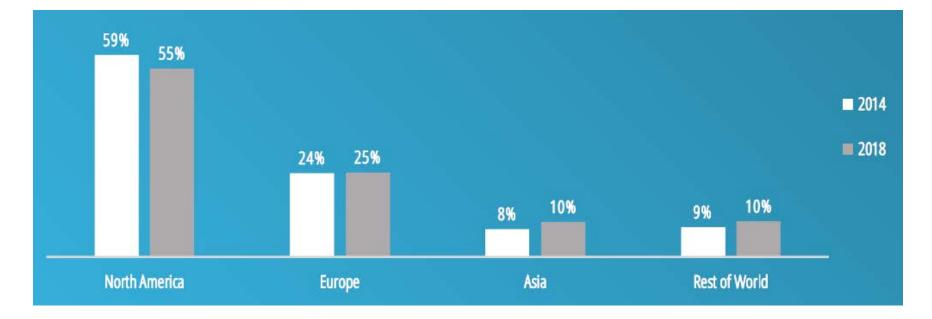
### WHERE IS THE MONEY COMING FROM?





#### PRIVATE EQUITY AND VENTURE CAPITAL

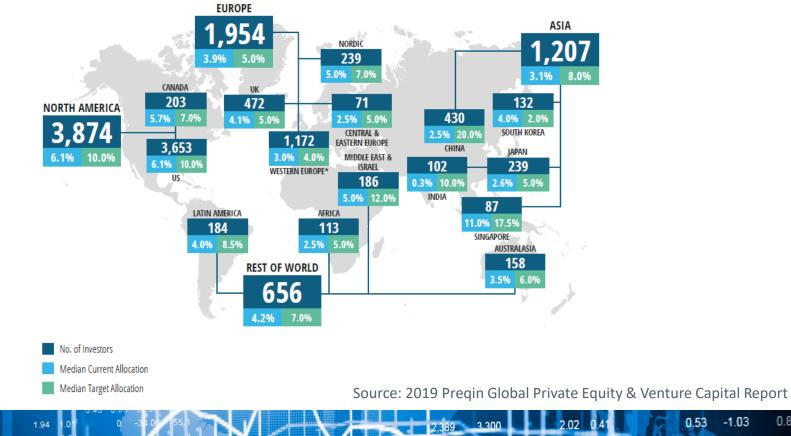
 Proportion of Aggregate Capital Invested in Private Equity by Investor Location, 2014 vs. 2018



Source: 2019 Preqin Global Private Equity & Venture Capital Report

#### **PRIVATE EQUITY & VENTURE CAPITAL**

Institutional Investors in Private Equity: Number and Median Current and Target Allocations (As a % of Total AUM) to Private Equity



2,913,100

16,273,100

3.54L

1.051

16.04

-1.030.82

#### **MARKET OBSERVATIONS**

- Increase in CFIUS concerns, particularly for venture capital
- Increase in family offices

2.913.100

16,273,100

1.051

16.04

Increase in different types of structures

3 300



### Observations of Emerging Issues and Market Terms





#### WAYS TO ENHANCE RETURNS

- Co-Investments
- Emerging Managers
- Evergreen Funds
  - Closed End
  - Open End

1.94

16.04

1.051

2,913,100

16,273,100

3 300



#### **CHANGING TERMS AND EMERGING ISSUES**

- Access to information
  - Delaware court case
  - Terms in the organizational documents
- Expenses
  - Disclosure of fund expenses
  - Management Fee and outsourcing fees
- Use of leverage
- Carry waivers
- Cybersecurity
- NDAs

1.051

16.04

2.913.100

16,273,100

3 300



#### **PRACTICAL REALITIES**

- "Me too" and reputational issues
- No-Fault versus Key Person triggers
- A Beast: the MFN process
- Alignment of interest

2.913.100

16.273.100

1.051

16.04

3 300